Introduction to Computer Networks

Reliable Transmission

O All rights reserved. No part of this publication and file may be reproduced, stored in a retrieval system, or transmitted in any form or by any means, electronic, mechanical, photocopying, recording or otherwise, without prior written permission of Professor Nen-Fu Huang (E-mail: nfhuang@cs.nthu.edu.tw).

Outline

Introduction

- Stop-and-Wait protocol
- Sliding Window Protocol
- Issues with Sliding Window Protocol

Reliable Transmission

- Data transmissions over a communication link may have errors caused by signal interference.
- Usually, CRC is used to detect errors.
- Some error codes are strong enough to correct errors but the overhead is typically too high.
- Corrupt frames must be discarded.
- For reliable transmission, we must recover from these discarded frames.



Reliable Transmission

- We can do this by using a combination of two fundamental mechanisms
 - Acknowledgements
 - Timeouts
- An acknowledgement (ACK for short) is a small control frame that a protocol sends back to its peer saying that it has received the earlier frame.
 - A control frame is a frame with header only (no data).
- The receipt of an acknowledgement indicates to the sender that its frame was successfully delivered.

Reliable Transmission

- If the sender does not receive an acknowledgment after a reasonable amount of time, then it retransmits the original frame.
- The action of waiting a reasonable amount of time is called a timeout.

The general strategy of using acknowledgements and timeouts to implement reliable delivery is sometimes called Automatic Repeat reQuest (ARQ).

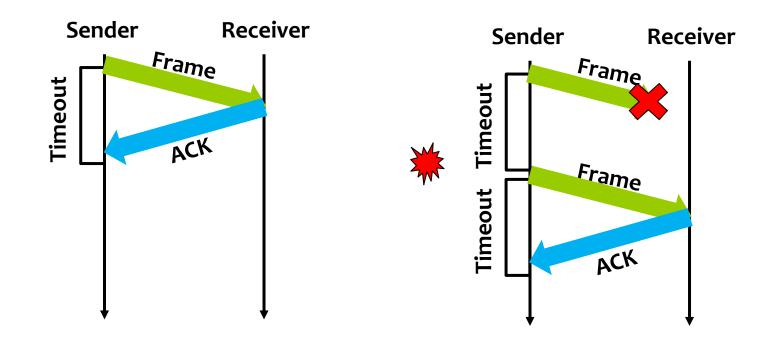
Outline

Introduction

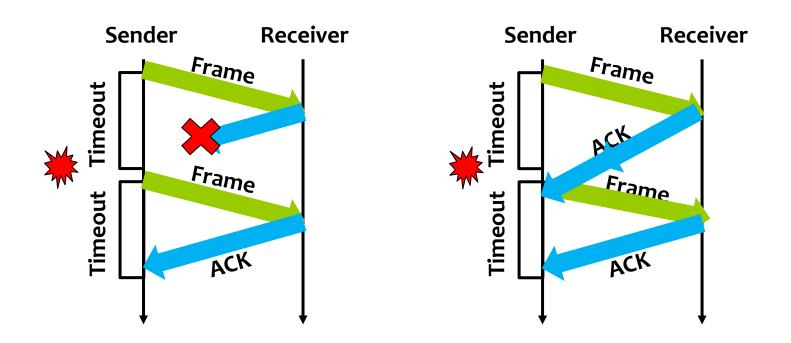
- Stop-and-Wait protocol
- Sliding Window Protocol
- Issues with Sliding Window Protocol

Idea of stop-and-wait protocol is straightforward

- After transmitting one frame, the sender waits for an acknowledgement before transmitting the next frame.
- If the acknowledgement does not arrive after a certain period of time, the sender times out and retransmits the original frame



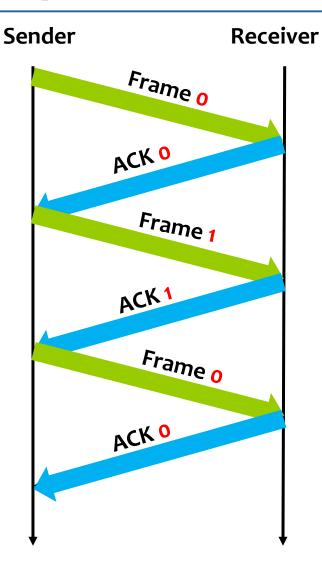
Four different scenarios for the stop-and-wait algorithm. (a) The ACK is received before the timer expires; (b) The original frame is lost;



Four different scenarios for the stop-and-wait algorithm. (c) The ACK is lost; (d) The timeout fires too soon (or the ACK is delayed)

If the acknowledgment is lost or delayed in arriving

- The sender times out and retransmits the original frame.
- As a result, duplicate copies of frames will be delivered
- How to solve this ?
 - Use 1 bit sequence number (0 or 1)
 - When the sender retransmits frame 0, the receiver can determine that this is a second copy of frame 0 rather than the first copy of frame 1 and therefore can ignore it (the receiver still acknowledges it, in case the first acknowledgement was lost)




Timeline for stop-and-wait with 1-bit sequence number

Reliable Transmission -- 11

- The sender has only one outstanding frame on the link at a time -- Far below the link's capacity
- For example, consider a 2 Mbps link with a 40 ms RTT
 - The link has a delay bandwidth product of 80 Kb or 10 KB
 - Since the sender can send only one frame per RTT and assuming a frame size of 1 KB
 - Maximum Sending rate
 - Bits per frame/Time per frame = 8kb ÷ 40ms = 200 Kbps
 Or about 1/10 of the link's capacity (2Mbps)
 - To fully use the link, the sender should transmit up to ten frames before having to wait for an ACK.

Outline

- Introduction
- Stop-and-Wait protocol
- Sliding Window Protocol
- Issues with Sliding Window Protocol



Timeline for Sliding Window Protocol

Reliable Transmission -- 14

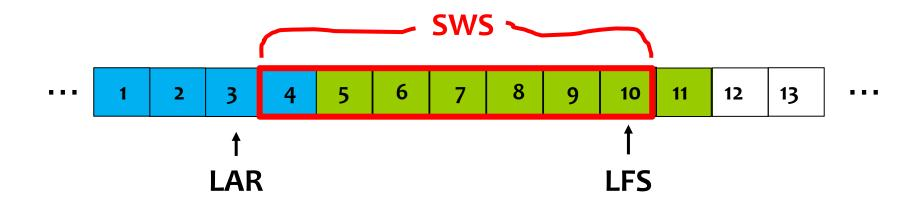
- Sender assigns a sequence number denoted as SeqNum to each frame.
 - Assume it can grow infinitely large
- Sender maintains three variables
 - Sending Window Size (SWS)
 - Upper bound on the number of outstanding (unacknowledged) frames that the sender can transmit
 - Last Acknowledgement Received (LAR)

Sequence number of the last acknowledgement received

- Last Frame Sent (LFS)
 - Sequence number of the last frame sent

Sender also maintains the following invariant

$LFS - LAR \le SWS$



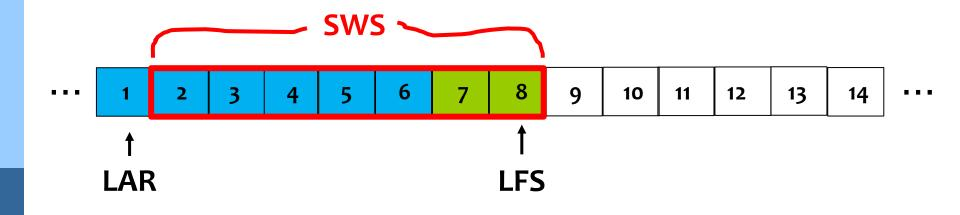
Sliding Window on Sender

When an acknowledgement arrives

- the sender moves LAR to right, thereby allowing the sender to transmit another frame
- Also the sender associates a timer with each frame it transmits
 - It retransmits the frame if the timer expires before the ACK is received
- Note that the sender needs to buffer up to SWS frames for retransmissions, if necessary

When the sender is allowed to slide its Window ?

When the acknowledgement of LAR+1 is received



Sliding Window on Sender

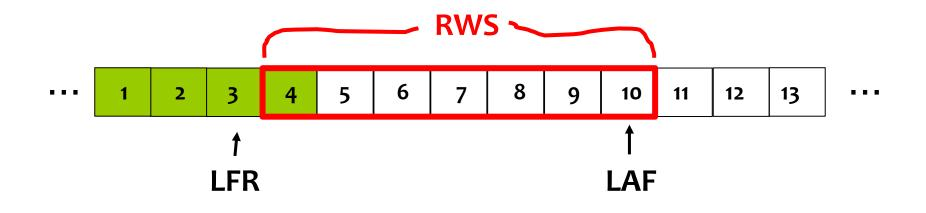
Receiver maintains three variables

- Receiving Window Size (RWS)
 - Upper bound on the number of out-of-order frames that the receiver is willing to accept
- Largest Acceptable Frame (LAF)
 - Sequence number of the largest acceptable frame
- Last Frame Received (LFR)

Sequence number of the last frame received

Receiver also maintains the following invariant

$LAF - LFR \le RWS$

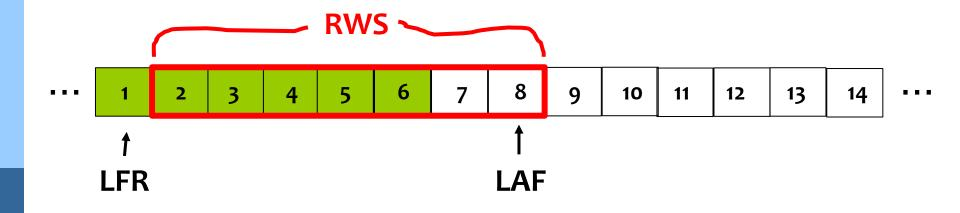


Sliding Window on Receiver

- When a frame with sequence number SeqNum arrives, what does the receiver do?
 - If SeqNum ≤ LFR or SeqNum > LAF
 - Discard it (the frame is outside the receiver window)
 - If LFR < SeqNum ≤ LAF
 - Accept it

When the receiver is allowed to slide its Window ?

When the frame of LFR+1 is received



Sliding Window on Receiver

For example, suppose LFR = 1 and RWS = 7

→ LAF = 8

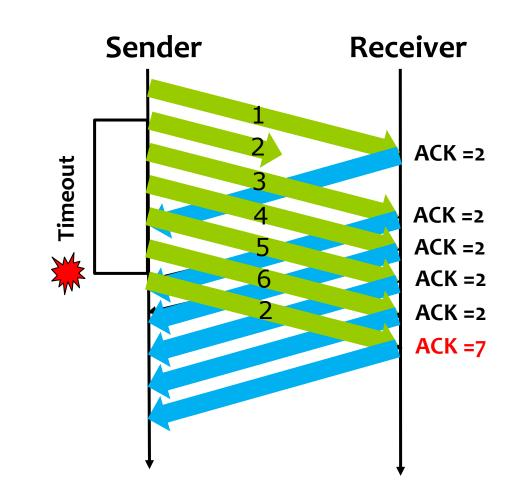
- If frames 4,6,3 and 5 arrive sequentially, they are out of order, but will still be buffered because they are within the receiver window
- But no ACK will be sent since frame 2 is yet to arrive
- Finally, frame 2 arrives (retransmitted or delayed)
- Now Receiver Acknowledges Frame 6

and bumps LFR to 6

and LAF to 13 (Window sliding)

Cumulative Acknowledgement

- Let SeqNumToAck denote the largest sequence number not yet acknowledged, such that all frames with sequence number less than SeqNumToAck have been received
- The receiver acknowledges the receipt of SeqNumToAck even if high-numbered packets have been received
 - This acknowledgement is said to be cumulative.
- The receiver then sets
 - LFR = SeqNumToAck -1 and
 - LAF = LFR + RWS (Window sliding)



Cumulative Acknowledgement example (SeqNumToAck = 2)

Reliable Transmission -- 25

Outline

- Introduction
- Stop-and-Wait protocol
- Sliding Window Protocol
- Issues with Sliding Window Protocol

- When timeout occurs, the amount of data in transit decreases
 - Since the sender is unable to advance its window
- When the packet loss occurs, this scheme is no longer keeping the pipe full
 - The longer it takes to notice that a packet loss has occurred, the more severe the problem becomes
- How to improve this
 - Negative Acknowledgement (NAK)
 - Additional Acknowledgement
 - Selective Acknowledgement

Negative Acknowledgement (NAK)

- Receiver sends NAK for frame 2 when frame 3 arrive (in the cumulative acknowledgement example)
 - However this is unnecessary since sender's timeout mechanism will be sufficient to catch the situation

Additional Acknowledgement

- Receiver sends additional ACK for frame 2 when frame 3 arrives
 - Sender uses duplicate ACK as a clue for frame loss

Selective Acknowledgement

- Receiver will acknowledge exactly those frames it has received, rather than the highest number frames
 - Receiver will acknowledge frames 3,4,5, and 6
 - Sender knows frame 2 is lost
 - Sender can keep the pipe full (additional complexity)

How to select the window size ?

- SWS is easy to calculate
 - Delay × Bandwidth
- RWS is more flexible
 - Two common settings

» **RWS = 1**

No buffer at the receiver for frames that arrive out of order

» RWS = SWS

The receiver can buffer frames that the sender transmits

Does it make any sense to keep RWS > SWS ?

Finite Sequence Number

- Frame sequence number is specified in the header field
 - Finite size
 - » 3 bits: eight possible sequence number: 0, 1, 2, 3, 4, 5, 6, 7
 - It is necessary to wrap around

- How to distinguish between different frames of the same sequence number?
 - Number of possible sequence number must be larger than the number of outstanding frames allowed
 - Stop and Wait: One outstanding frame
 - » 2 distinct sequence number (0 and 1)
 - Let MaxSeqNum be the number of available sequence numbers
 - SWS + 1 ≤ MaxSeqNum
 - Is this sufficient?
 - Depends on RWS
 - If RWS = 1, then sufficient
 - If RWS = SWS, then not good enough

For example, we have eight sequence numbers

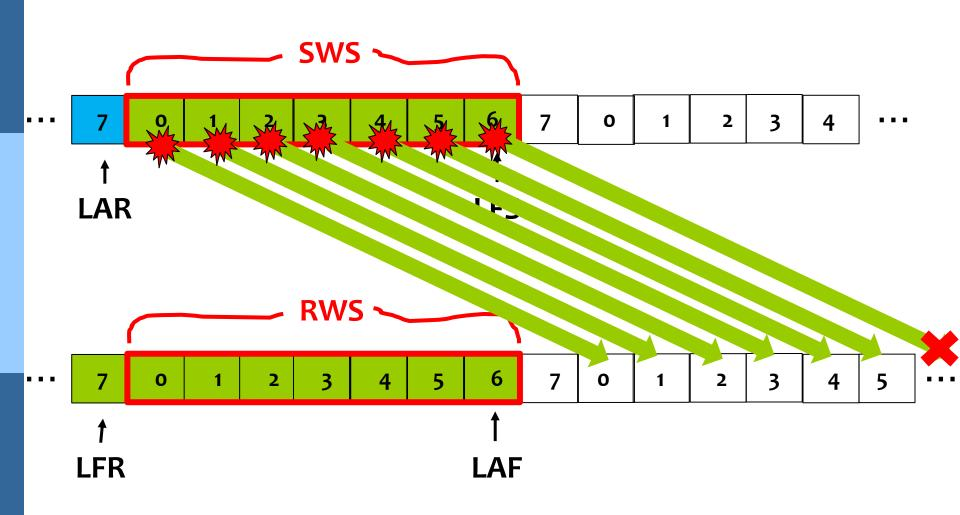
0, 1, 2, 3, 4, 5, 6, 7

RWS = SWS = 7 = 8-1

- 1. Sender sends 0, 1, ..., 6
- 2. Receiver receives 0, 1, ... ,6
- 3. Receiver acknowledges 0, 1, ..., 6

but ACK (0, 1, ..., 6) are lost

- 4. Sender timeouts and retransmits 0, 1, ..., 5, 6
- 5. Receiver is expecting 7, 0,, 5
- frames 0-5 will be accepted (duplicated !!) frame 6 will be discarded (correct)



Problem when SWS + 1 ≤ MaxSeqNum and SWS = RWS MaxSeqNum = 8, SWS = RWS = 7

Reliable Transmission -- 33

To avoid this,

If RWS = SWS

SWS < (MaxSeqNum + 1)/2

For example, we have eight sequence numbers

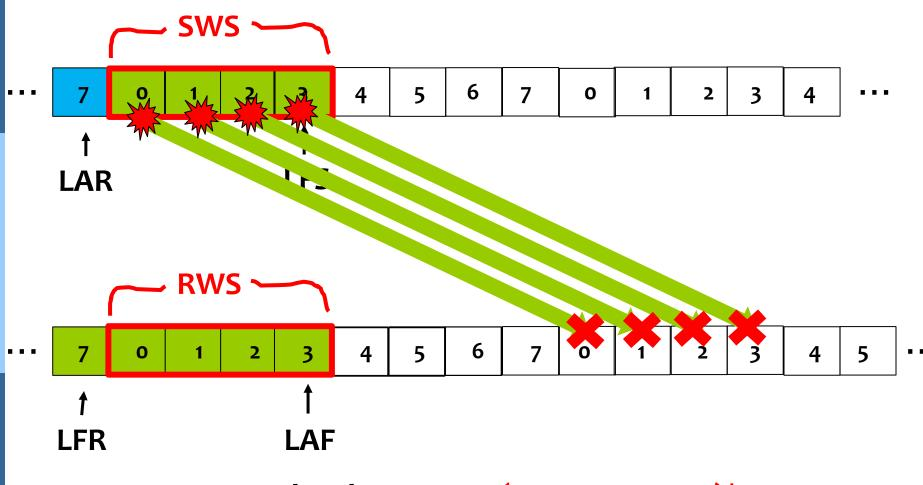
0, 1, 2, 3, 4, 5, 6, 7

RWS = SWS = 4 < (8+1)/2 = 4.5

- 1. Sender sends 0, 1, 2, 3
- 2. Receiver receives 0, 1, 2, 3
- 3. Receiver acknowledges 0, 1, 2, 3

but ACK (0, 1, 2, 3) are lost

- 4. Sender timeouts and retransmits 0, 1, 2, 3
- 5. Receiver is expecting 4,5,6,7
- ➔ all frames 0-3 will be discarded (correct now !!)



Example when SWS < (MaxSeqNum+1)/2 MaxSeqNum = 8, SWS = RWS = 4 < (8+1)/2

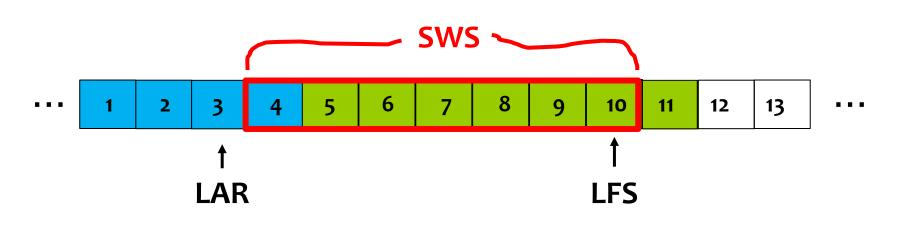
Reliable Transmission -- 36

- Sliding Window Protocol provides three features
 - Reliable Transmission
 - Preserve the order
 - Each frame has a sequence number
 - Out of order frames will be buffered
 - Flow control
 - Receiver is able to throttle the sender by setting the value of RWS
 - Keeps the sender from overrunning the receiver

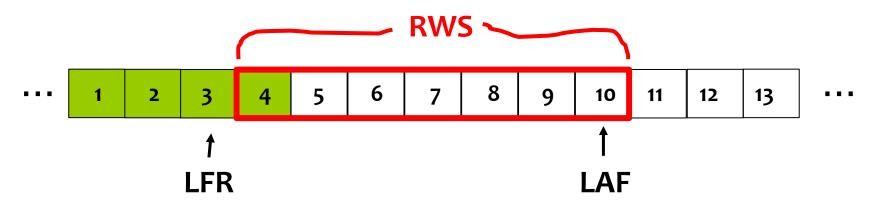
- Two fundamental mechanisms are used to provide reliable transmission over a communication link
 - Acknowledgements
 - Timeouts
- Stop-and-Wait Protocol is a reliable protocol, but the performance is not good enough
 - Only one outstanding frame
 - Receiver may receive duplicated frames

- Sliding Window Protocol is a reliable and good performance protocol
 - Sequence number is added for each frame
 - Multiple outstanding frames (keeping pipe full)
 - Sender
 - Sending Window Size (SWS) = delay x bandwidth
 - Last Acknowledgement Received (LAR)
 - Last Frame Sent (LFS)
 - Receiver
 - Receiving Window Size (RWS) = 1 or SWS
 - Largest Acceptable Frame (LAF)
 - Last Frame Received (LFR)

■ Sender maintains the invariant: LFS – LAR ≤ SWS



■ Receiver maintains the invariant: LAF – LFR ≤ RWS



Reliable Transmission -- 40

- The values of SWS and RWS may be different.
- If RWS = SWS, it is better SWS < (MaxSeqNum + 1)/2 otherwise, the receiver may still receive duplicated frames.
- The Acknowledgement mechanism is an option
 - NAK
 - Cumulative acknowledgement

Sliding Window Protocol provides three features

- Reliable Transmission
- Preserve the order
- Flow control (receiver determines the RWS)